Plant tissue culture

Plant tissue culture: is the growth of explant (any plant part)or plant cells*in vitro* (in the laboratory culture media).

- Plant cell culture is based on the unique property of the cell-totipotency.
- Cell-totipotencyis the ability of the plant cell to regenerate into whole plant under the laboratory conditions using artificial nutrient mediums.

Stages of plant tissue culture

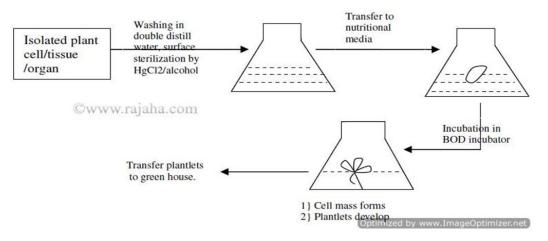
There are four stages of plant tissue culture:

- 1. **Initiation stage.** A piece of plant tissue (called an explant) is (a) cut from the plant, (b) disinfested (removal of surface contaminants), and (c) placed on a medium. A medium typically contains mineral salts, vitamins, sucrose, antibiotics (optional), and a solidifying agent such as agar. The objective of this stage is to achieve an aseptic culture. An aseptic culture is one without contaminating bacteria or fungi.
- 2. **Multiplication stage.** A growing explant can be induced to produce vegetative shoots by including a cytokinin in the medium. A cytokinin is a plant growth regulator that promotes shoot formation from growing plant cells.
- 3. **Rooting stage.** Growing shoots can be induced to produce adventitious roots by including an auxin in the medium. Auxins are plant growth regulators that promote root formation.
- 4. **Acclimatization.** A growing, rooted shoot can be removed from tissue culture and placed in soil. When this is done, the humidity must be gradually reduced over time because tissue-cultured plants are extremely susceptible to wilting.

Types of cultures

- Organ Culture
- Explant culture

- Callus culture
- Cell suspension cultures
- Protoplast culture
- Embryo culture
- Anther and Pollen Culture



Stages of plant tissue culture

Some Applications of Cell and Tissue Culture

1- Micropropagation /Clonal Propagation

- Clonal propagation is the process of asexual reproduction by multiplication of genetically identical copies of individual plants.
- Micropropagation is the tissue culture methods of plant propagation. The micropropagation is rapid and has been adopted for commercialization of important plants such as banana, apple, and other plants.

2- Production of virus free plants

It has become possible to produce virus free plants through tissue culture at the commercial level. Among the culture techniques, meristem-tip culture is the most reliable method for virus and other pathogen elimination.

3- Production of synthetic seeds

In synthetic seeds, the somatic embryos are encapsulated in a suitable matrix (e.g. sodium alginate), along with substances like mycorrhizae, insecticides, fungicides and herbicides.

4- Production of secondary metabolites

The most important chemicals produced using cell culture are secondary metabolites. These secondary metabolites include alkaloids, glycosides (steroids and phenolics), terpenoids, latex, tannins etc.

Transgenic plants with beneficial traits

- **1-** Transgenic plants or transgenic crops are the plants, in which a functional foreign gene has been incorporated by any biotechnological methods that generally are not present in the plant.
- 2- Transgenic plants have many beneficial traits like insect resistance, herbicide tolerance, delayed fruit ripening, improved oil quality, weed control etc, but the main goal of producing transgenic plants is to increase the productivity.

Some of the traits introduced in these transgenic plants are as follows:

Stress tolerance

Biotic stresses (viral, bacterial infections, pests and weeds) and abiotic stresses (physical actors such as temperature, humidity, salinity etc).

Herbicide tolerance

Several biotechnological strategies for weed control are being used e.g. the overproduction of herbicide target enzyme (usually in the chloroplast) in the plant which makes the plant insensitive to the herbicide.

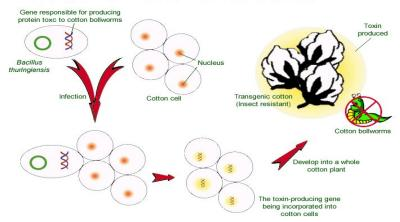
Virus resistance

There are several strategies for engineering plants for viral resistance, and these utilizes the genes from virus itself. The virus coat protein-mediated approach is the most successful one to provide virus resistance to plants.

Insect resistance

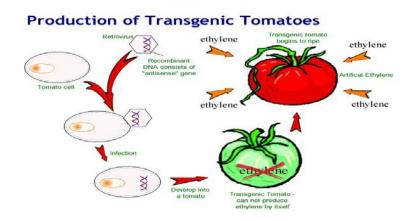
The transgenic technology uses eco-friendly method to improve pest control management. The first genes available for genetic engineering of crop plants for pest resistance were Cry genes (popularly known as Bt genes) from *Bacillus thuringiensis*. These are specific to particular group of insect pests, and are not harmful to other useful insects like butter flies and silk worms.

Production of Insect Resistant Cotton



Delayed fruit ripening

The gas hormone, ethylene regulates the ripening of fruits, therefore, ripening can be slowed down by blocking or reducing ethylene production. This can be achieved by introducing ethylene forming gene(s) in a way that will suppress its own expression in the crop plant.



Some of the uses of transgenic plants are:

- Improvement of Nutrient quality
- Improvement of seed protein quality
- Diagnostic and therapeutic proteins
- Edible vaccines
- Biodegradable plastics